
GG (Floor and Vault) - Disabilities Gymnastics - Trampoline- Disabilities Trampolining

OPEN TO ALL SCHOOLS NO AFFILIATION REQUIRED

AUTHORITYSPORTSUK FOR SCHOOLS

VIRTUAL COMPETITION PACK MAR 2022 - MAR 2023



Our Supporters: -

Membership services for Clubs, Coaches and Participants <u>www.gymnasticbritannia.org</u>

Music for Gymnastics and Cheerleading www.gymjamz.co.uk







AuthoritysportsUK Schools Virtual Competition Pack 2022 - 2023

Event	Event Area / Price	Entry Form and Fee Dates	Submission of Video Dates
Trampolining General Gym (Floor & Vault) Disability Trampolining Disability Gym (Floor & Vault)	National (£5 per person)	01 July – 11th July 2022	01 July – 11th July 2022
Trampolining General Gym (Floor & Vault) Disability Trampolining Disability Gym (Floor & Vault)	Regional (£2 per person) Top 3 from Regionals	01 – 10 th November 2022	01 – 10 th November 2022
Trampolining General Gym (Floor & Vault) Disability Trampolining Disability Gym (Floor & Vault)	are eligible for the National (£5 per person)	21 – 30 th November 2022	21 – 30 th November 2022
Trampolining General Gym (Floor & Vault) Disability Trampolining Disability Gym (Floor & Vault)	Top 4 from National are eligible for the International Schools Competitions (£10 per person)	01 Mar – 10 Mar 2023	17 Mar – 30 Mar 2023

Quality Assurance Scheme for Clubs and Leisure Centres.

Visit: winstrada.com/inclusion/gymquest.shtml



Winstrada Proficiency Awards

Trampolining

Gymnastics Scheme (New Pre-school and Disabilities Awards being introduced in Jan 2022)

Pre-school, Disabilities and Recreational.

Free Resources to view and download

Visit for more information Click Here



'Train the Trainers'

Club, Centre or School Specific, Gymnastics Coach Training Course

This course is designed to equip and **validate** a senior coach to oversee all future basic **Gymnastics coach training** within their specified club, centre or school. It will enable the course member to train senior coaches within their specified club, centre or school to lead Gymnastics sessions within that same specified club or centre. The course is open to those who have already qualified in Gymnastics to a minimum Level 2 or the Authority Recreational Gymnastics training course, as detailed on our website, and are experienced in leading Gymnastics Sessions.

For Information E-Mail: info@gymnasticbritannia.org







Gymnastics Coming Early 2022.

The 'Train the Trainers' course will be club, centre or school specific. The course model will comprise the following: **a)** A two day practical, which will cover the common core areas **b)** A distance learning module which will relate to the theory aspects and development of protocols for training. **c)** A final assessment day. The course content will include the writing of a policy protocol document for the implementation of Gymnastics sessions and staff training within the club or centre. The final certification will be issued to all participants on the satisfactory completion of the course and will be owned by each club and tutor.

Recognised and Approved by **Gymnastic Britannia Ltd**







Easy Entry Steps:

- 1. Decide which participants wish to enter!
- 2. Fill in entry form and pay entry fees (only £2.00 (Regional Nov) £5 (National event July 22) per person).
- 3. Receive entry confirmation
- 4. Submit videos via our online portal (Name Videos as Participant Full Name)
- 5. Receive Results & Certificates to Print
- 6. Top 3 of each group will be offered to opportunity to enter the National Event (Additional fee applies £8.00 per person)
- 7. For National: Submit one additional routine and pay entry fees.
- 8. **National:** Receive results and Certificate's to print & medals for the top 3 of each group and (trophy for each school who has a top 3 participant).
- 9. **For International (applicable to Nov 22 series of events)** you pay entry fees and submit one additional routine for which scores will be added to previous scores.
 - > Age Groups
 - School Yr 3-6, Yr 7-8, Yr 9-11, Yr 12 14
 (Based on school year they are in at time of entry Sept July)
 - These will be Split into Male, Female (In case of low numbers we reserve the right to combine / in case of high numbers we may split further)







Trampoline Routines:

> Routines: SET

		Beginner	Intermediate	Advanced
•	1.	Seat Landing	Full Twist	Back Somersault
•	2.	To Feet	Straddle	Straddle
•	3.	Half Twist	Seat Landing	Back Somersault to Seat
•	4.	Straddle	1/2 Twist to Seat Landing	½ Twist to Feet
•	5.	Full Twist	1/2 Twist to Feet	½ Twist
•	6.	Pike	Pike	Pike
•	7.	Half Twist	Back Landing	Back Landing
•	8.	Tuck	½ Twist	½ Twist to Feet
•	9.	Seat Landing	Tuck	Tuck
•	10.	Half Twist to Feet	Front Somersault (T)	Barani (T)
ary	Routine	Max 1.2 Tariff Routine	Max Tariff 1.6	Max Tariff: 3.00

Voluntary Routine Max 1.2 Tariff Routine Max Tariff 1.6 Max Tariff Max SS Rotation 270 degrees Somersaults with half twists

Trampoline Competition comprises of one Set Routine (As above) and one Vol Routine which can either be a new routine made up or the set routine again.

SEN (Disability Trampoline Routines)

Grade 3	Grade 4	Grade 5	
		Star jump,	
Tuck jump,	Seat drop,	Seat drop,	
1/2 twist jump,	to feet,	to feet,	
Star position	Tuck jump,	Tuck jump,	
	1/2 twist jump	1/2 twist jump,	
		Straight jump	
Grade 6	Grade 7	Grade 8	
Straddle jump,	Front drop,	Front drop,	
Seat drop,	to feet,	to feet,	
to feet,	Tuck jump,	Straddle jump,	
Tuck jump,	1/2 twist jump,	1/2 twist jump,	
1/2 twist jump,	Straddle jump,	Seat drop,	
Pike jump,	Seat drop,	1/2/ twist to seat drop,	
Seat drop 1/2 twist,	to feet,	1/2 twist to feet,	
to feet,	Pike jump,	Tuck jump,	
Straight jump,	Full twist jump,	Pike jump,	
	Straight jump,	Full twist jump,	







Gymnastics (Floor & Vault Routines)

(Competition made up of 1 floor and 1 vault)

Floor:-

Beginner (Score out of 10 points)	Intermediate (Score out of 10 points)	Advanced (Score out of 10)
1. Half Twist Jump	1. Full Twist Jump	1. Handstand Forward roll to
2. Star Jump	2. Cartwheel	standing
3. Forward Roll to Straddle Sit	3. Tuck Jump	2. Tuck Jump
4. Teddy Bear Roll (180 or 360)	4. Arabesque	3. Cartwheel
5. Put legs together push into	5. Forward Roll to Straddle Sit	4. Cartwheel ¼ twist to both
Back Support back to seat.	6. Push legs together Into Back	feet
6. Lye on back into Dish	Support	5. Straddle Jump
7. Roll sideways to Arch Shape	7. Push to Side Support	6. Backward Roll to Front
8. Push into Front Support	8. Into Front Support to Squat	Support
jump feet in to hands	9. Jump into Forward Roll to	7. Lower to ground into Arch
9. Jump stretch to Feet	Stand	roll to dish to lying stretch.
10. 1 leg balance, knee at least	10. Half Twist Jump	8. Shoulder Stand then back
45 degrees (hold 2 sec)		to lying flat stretched
		9. Push into Bridge (hold 2
		secs)
		10. Coming down in control
		into tuck rock to stretched
		stand.

Vault:-

Beginn	er	Interm	ediate	Advan	ced
1.	Straight Jump onto a block stretched walk to end, star jump off with safe landing OR		Squat on Immediate Straight Jump off OR	1. 2.	Squat Through OR Straddle Over
2.	Straight Jump onto a block then immediate rebound star jump off with safe landing	2.	Squat on Immediate Tuck Jump Off		
Tariff f	or either 10.7	Tariff f	or either 11.2	Tariff f	or either 11.5
	Block height 60cm	Vault or Table Height100/110 or 120			or Table Height LO or 120







SEN Gymnastics Floor – Grades 3 to 8

(Competition made up of 1 floor and 1 vault)

Grade 3

Star Shape on feet into stretch straight shape into ¼ turn move

Or

Lying straight flat on back into star shape on back then roll onto tummy.

Grade 6

Stand with good posture, Star jump x 2, Astride jump x 2, half twist jump, drop to squat, jump feet back to front support

Or

Stand with good posture, star jump, astride jump, star jump, astride jump, half twist jump, drop to squat, jump feet back to front support.

Grade 4

Star Shape on feet into stretch straight shape into ¼ turn move then balance on 1 foot.

Or

Lying straight flat on back into star shape on back then roll onto tummy show arch shape.

Grade 7

Stand with good posture, Star jump x 2, Astride jump x 2, half twist jump, half twist jump, drop to squat, jump feet back to front support Lower to lye stretched on floor.

Or

Stand with good posture, Star jump, Astride jump, half twist jump, Star jump, Astride jump, half twist jump, drop to squat, jump feet back to front support Lower to lye stretched on floor.

Grade 5

Balance on one foot then the other, sit on floor; show tuck, then pike then straddle position

Or

Lying straight flat on back into star shape on back then roll onto tummy show arch roll to dish then into sitting position.

Grade 8

Stand with good posture, Forward roll to stand, Star Jump, half twist, Star Jump, Drop into Squat, Jump feet back to front support, push to side support, to back support, lye into dish then roll to arch.

Or

Stand with good posture, Backward roll to stand, Star Jump, half twist, Star jump, Drop into Squat, Jump feet back to front support, push to side support, to back support, lye into dish then roll to arch.

Grades 3 to 8; no physical assistance but verbal prompting, signing and mirroring permitted $\boldsymbol{\theta}$







Vault Gradings:

Grade 3 (Light Support if required)	Grade 4 (Light Support if required)
 Straight Jump onto a block stretched walk to end, star jump off with safe landing 	 Squat on Straight Jump off OR Straddle on Straight Jump Off
Tariff 10.7	Tariff for either 11.2
Block or firm safety mats height approx. 60cm	Block or firm safety mats height approx. 60cm

Grade 5	Grade 6	Grade 7	Grade 8
Straight Jump onto a block stretched walk to end, star jump off with safe landing OR	 Squat on Immediate Straight Jump off OR Squat on 	 Squat on Immediate ½ Twist Jump off OR Straddle on 	 Squat Through OR Straddle Over
2. Straight Jump onto a block then immediate rebound star jump off with safe landing	Immediate Tuck Jump Off	Immediate ½ Twist Jump Off	
Tariff for either 10.7	Tariff for either 11.2	Tariff for either 11.3	Tariff 11.5
Block or firm safety mats height approx. 60cm	Vault or Table Height100/110 or 120	Vault or Table Height 100/110 or 120	Vault or Table Height 100/110 or 120

AuthoritySportsUK Presents;


Servicing / Services

- Sports Halls
- Gymnastics Equipment
- Trampolines
- Custom Design
- SEN Rooms& More

www.authoritysportsuk.co.uk/schools









Common and Specific Rules:

1. Competition Rules common to all events.

- Everyone is advised to read the information contained, any queries should be directed via our website.
- If something specific has been omitted then the chair of judges, and / or the competition organiser shall rectify and give a score or make a decision based on using fairness for all involved.
- All videos submitted must be in line with video requirements (see section 2)
- All judging will be carried out by independent ASUK Virtual Competition Judges who will be qualified Schools
 or Club Judge So therefore, I am pleased to say you do not have to supply judges.
- All entries will be accepted for participants who are coached by a qualified coach / instructor / teacher and have insurance to do so, routines must be carried out in a safe sporting environment, and under the direct supervision of a qualified person.
- Videos must be uploaded by the closing date any late entries will be rejected unless you receive prior written agreement from the competition organiser.
- Once all entries have been received, it is aimed that all results will be released within 2 weeks after closing date, however we aim for this to be done a lot quicker where possible.
- All rules are required to be adhered to otherwise a score may not be given.

2. Filming Guidance for all disciplines.

- Clubs, coaches and organisations submitting videos of routines must ensure that they have written permission for sending their videos to our virtual event from the guardian of the participant for under 18's, over 18's classified as vulnerable adults. For over 18's permission from the performer. This must be done for anyone who is shown within the video including coaches or relevant persons. Please note videos of participants will not be published and are only for judging use!
- AuthoritySportsUK, Gymnastic Britannia or any associated organisations cannot be held responsible or liable for any misuse of image rights or any financial claims that arise thereof.
- To ensure best potential quality for filming, you can use **Camera**, **Smart Phones**, or **Tablets** but ensure the routine can be seen clearly to ensure they can be judged.
- The filming should be done in Landscape to ensure maximum visibility and appropriate distance away from
 the routine so that the whole performance area can be seen adequately including the full performers skills.
 The Recording device should ideally be on a stand or tripod to ensure stability and should not be moved side
 to side or up and down.
- To ensure that the performers can be seen adequately please ensure it is evenly lit.







- During filming there should be no verbal instructions from coach, and any music must be within requirements and in line with regulations, avoiding Andrew Lloyd Webber, Disney Music.
- All filming should be clear without blurring, any routines or displays that are blurred may not be judged, this will be down to the chair of judges to decide if it can be judged fairly and within rules.

COURSES AVAILABLE FOR

- SCHOOLS GYMNASTICS TEACHER
- SCHOOLS TRAMPOLINING TEACHER
- DISABILITIES REBOUND THERAPY
- DISABILITIES GYMNASTICS TEACHER
 VISIT AUTHORITYSPORTSUK
- Anyone competing must compete using adequate matting and on equipment deemed to be safe.

3. General Video Guidance.

- Filming of routines before the routine a board showing name of entry should be shown within the video
 whilst recording and not edited in later on, in one continuous recording. The file should be named first and
 last name of participant i.e. Regentjames.
- At start and end of the routine there should be a Presentation to camera (otherwise points may be deducted.)
- See Discipline specific sections for any adjustments required for filming and these must be complied with.
- All routines or displays must be complete.

4. Fees

Each discipline will show the allocated entry fees.

5. Top 3 of each group.

- Regional: Certificates will be awarded for every competitor sent via email to be printed by school.
- National / International: Medals will be awarded for 1st, 2nd and 3rd places in each category, subject to sufficient number of entrants.
- Certificates will be awarded to all competitors.

6. Exceptional Circumstances (Regions)

 Where an age group or discipline does not have enough entries, we reserve the right to combine them with another region to make a group.





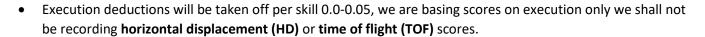


7. Disciplines

- Trampolining
- Disability Trampolining
- General Gymnastics
- Disability Gymnastics

8. Trampolining

Rules



- In the set routine missing a skill will mean the routine will stop being judged at the last set skill performed
- Instability at end of routine 0.1-0.2
- Not Presenting at beginning or end 0.1 deduction
- The 5 execution judges will have highest and lowest score removed, and middle 3 added together. For voluntary routines that are specified tariff will be added on as normal
- Tiebreak, if 2 people within the top 3 receive the same scores, we shall introduce the average of the highest and lowest score which is normally deducted.

Age Groups

- School Yr 3-6, Yr 7-8, Yr 9-11, Yr 12 14
- These will be Split into Male, Female (In case of low numbers we reserve the right to combine)


Competition Attire

- Male / Female gymnasts
- leotard or unitard with or without sleeves
- Gym shorts or trousers
- White trampoline shoes and/or foot covering or of the same colour as the gym trousers
- For reasons of safety, covering the face is not permitted.
- Trampoline shoes and/or white foot covering









- The wearing of jewellery or watches is not permitted during the competition video.
 - Rings without gemstones may be worn if they are taped.
 - ❖ Bandages or support pieces must not create a big contrast with the skin colour.
 - Underwear must not be visible.

Routines: SET

	Beginner	Intermediate	Advanced
• 1.	Seat Landing	Full Twist	Back Somersault
• 2.	To Feet	Straddle	Straddle
• 3.	Half Twist	Seat Landing	Back Somersault to Seat
• 4.	Straddle	1/2 Twist to Seat Landing	1/2 Twist to Feet
• 5.	Full Twist	½ Twist to Feet	½ Twist
• 6.	Pike	Pike	Pike
• 7.	Half Twist	Back Landing	Back Landing
• 8.	Tuck	½ Twist	1/2 Twist to Feet
9.	Seat Landing	Tuck	Tuck
10.	Half Twist to Feet	Front Somersault (T)	Barani (T)
Voluntary Routine	Max 1.2 Tariff Routine	Max Tariff 1.6	Max Tariff: 3.00

Max SS Rotation 270 degrees Somersaults with half twists

9. SEN Disability Trampolining (celebration of participation)

'ReboundTherapy.org' SEN Trampolining competition framework

- The competition will have six grades; 3 to 8. The competition routines are shown below (Grades 1-2 are not included as these are for in person events only)
- Grades 3+ No physical assistance permitted. Verbal prompting, signing and mirroring is permitted for all grades.
- All participants / competitors will have 2 performance routines submitted (even if they are the same)
- The first performance for Grades 3+ will be a compulsory routine. (Routines shown below).
- The second performance for grades 3, 4 and 5 should be a repeat of the first routine.
- The second performance for grades 6, 7 and 8 is a voluntary; it can be a repeat of the first routine or any other routine made up of exercises from the Winstrada scheme, but must not include exercises from a higher grade than that which the student is entering at. (Click here for Grades 6, 7 and 8 exercise list.) The routine should comprise nine contacts for grade 6 and ten contacts for grades 7 and 8.







Scoring and Judging notes - Grades 3 to 8

Grade 3	Grade 4	Grade 5	
Tuck jump,	Seat drop,	Star jump,	
1/2 twist jump,	to feet,	Seat drop,	
Star position	Tuck jump,	to feet,	
	1/2 twist jump	Tuck jump,	
		1/2 twist jump,	
		Straight jump	
Grade 6	Grade 7	Grade 8	
Straddle jump,	Front drop,	Front drop,	
Seat drop,	to feet,	to feet,	
to feet,	Tuck jump,	Straddle jump,	
Tuck jump,	1/2 twist jump,	1/2 twist jump,	
1/2 twist jump,	Straddle jump,	Seat drop,	
Pike jump,	Seat drop,	1/2/ twist to seat drop,	
Seat drop 1/2 twist,	to feet,	1/2 twist to feet,	
to feet,	Pike jump,	Tuck jump,	
Straight jump,	Full twist jump,	Pike jump,	
	Straight jump,	Full twist jump,	

Grades 3 to 8; no physical assistance but verbal prompting,

signing and mirroring permitted

All routines for grades 3 and above will have a maximum possible score of 10. They will be marked out of the number of contacts in the routine, then the appropriate number will be added to enable the routine to show a score out of 10, as follows:

- Grade 3 comprises three contacts so will be scored out of 3 and 7 will be added to the form score to bring it up to 10
- Grade 4 comprises four contacts so will be scored out of 4 and 6 will be added.
- Grade 5 comprises six contacts so will be scored out of 6 and 4 will be added.
- Grade 6 comprises nine contacts so will be scored out of 9 and 1 will be added.
- Grades 7 and 8 have ten contacts in the routines so nothing will be added.

Scoring deductions are made as follows:

- Faults: 0.1 to 0.5
- Final 'landing' faults Grades 6, 7 and 8 only: 0.1 to 0.2 for instability
- ullet A missing move in the compulsory (1st routine) will end the routine at that point







- Grades 3, 4 and 5 No deductions will be made for extra bounces, whether during or after the routine
- Grades 6, 7 and 8 0.1 deductions will be made for each extra bounce during the routine.

Other notes:

- All grades students should attempt to stop and remain in stillness before dismounting
- Grades 4, 7 and 8 the first move does not necessarily have to start from a standing position
- There will be no tariff (difficulty) scores.
- An optional out bounce is permitted at the end of the routine.
- The routine is deemed to have started once the first skill has been performed, however a maximum of three false starts without penalty will be allowed.
- The routine is deemed to have finished after the last skill plus one out-bounce.
- Competition organisers may, if they wish, decide to award a bonus mark if the routine is performed without any assistance.
- Where there are a number of competitors in medal winning places with the same score, the senior judge should decide the placing based on his / her scoresheet. When that is not possible, the number of extra bounces in the routine should be taken into account.

Medals will be awarded for 1st, 2nd and 3rd places in each category, subject to sufficient number of entrants. It is suggested that if there are only four entrants in a category for example, then medals should only be awarded for 1st and 2nd places, as there should never be just one competitor left without a medal. Certificates will be awarded to all competitors.







10. General Gymnastics (Floor and Vault)

- > Age Groups:
- School Yr 3-6, Yr 7-8, Yr 9-11, Yr 12 14
- These will be Split into Male and Female (In case of low numbers we reserve the right to combine
 - > Rules:
- Grades Floor:

Beginner (Score out of 10 points)	Intermediate (Score out of 10 points) Advanced (Score out of 1	
11. Half Twist Jump	11. Full Twist Jump	11. Handstand Forward roll to
12. Star Jump	12. Cartwheel	standing
13. Forward Roll to Straddle Sit	13. Tuck Jump	12. Tuck Jump
14. Teddy Bear Roll (180 or 360)	14. Arabesque	13. Cartwheel
15. Put legs together push into	15. Forward Roll to Straddle Sit	14. Cartwheel ¼ twist to both
Back Support back to seat.	16. Push legs together Into Back	feet
16. Lye on back into Dish	Support	15. Straddle Jump
17. Roll sideways to Arch Shape	17. Push to Side Support	16. Backward Roll to Front
18. Push into Front Support	18. Into Front Support to Squat	Support
jump feet in to hands	19. Jump into Forward Roll to	17. Lower to ground into Arch
19. Jump stretch to Feet	Stand	roll to dish to lying stretch.
20. 1 leg balance, knee at least	20. Half Twist Jump	18. Shoulder Stand then back
45 degrees (hold 2 sec)		to lying flat stretched
		19. Push into Bridge (hold 2 secs)
		20. Coming down in control
		into tuck rock to stretched
		stand.

Grades Vault:

Beginner		Interme	ediate	Advand	ed
block st end, sta safe lan OR 4. Straight block th rebound	Jump onto a retched walk to r jump off with ding Jump onto a en immediate distar jump off e landing		Squat on Immediate Straight Jump off OR Squat on Immediate Tuck Jump Off		Squat Through OR Straddle Over
Tariff for either	10.7	Tariff fo	or either 11.2	Tariff fo	or either 11.5
Block ho	eight 60cm	Vault o Height1	r Table 100/110 or 120		r Table Height 0 or 120







- Gymnast must partake in the correct competition beginner, intermediate, advanced or advanced two at
 the highest level they are able to do safely (i.e., if they are able to do the Advanced safely but can do the
 Intermediate easily and can only sometimes perform the advanced two vault and routines safely, they
 should do the advanced competition).
- Common rules as per set out in parts 1-6.
- Execution deductions for Vault and floor between 0.0 and 0.5
- Tiebreak if 2 competitors within the top 3 receive identical placings, the floor scores will be used as a decider for placings.

Winstrada Proficiency Awards

Trampolining

Gymnastics Scheme (New Pre-school and

Disabilities Awards being introduced in Jan 2022)

Pre-school, Disabilities and Recreational.

Free Resources to view and download

Visit for more information Click Here



11. Disability Gymnastics (These rules are based on Winstrada Awards Scheme and Rebound Therapy Scheme)

- > Age Groups
- School Yr 3-6 (Over 8yrs Under 11yrs), Yr 7-8 (Under 13yrs), Yr 9-11 (Under 16yrs), Yr 12 14 (Under 19yrs)
- These will be Split into Male and Female (In case of low numbers we reserve the right to combine)
 - Competition Attire
- Male / Female gymnasts
- leotard or unitard with or without sleeves
- Gym shorts or trousers
- For reasons of safety, covering the face is not permitted.
- The wearing of jewellery or watches is not permitted during the competition video. Rings without gemstones may be worn if they are taped.
 Bandages or support pieces must not create abig contrast with the skin colour. Underwear must not be visible







- The competition will have six grades; 3 to 8. The competition routines are shown below (Grades 1-2 are not included as these are for in person events only)
- Grades 3+ No physical assistance permitted. Verbal prompting, signing and mirroring is permitted for all grades.
- All participants / competitors will have 1 floor routine and 1 Block / Vault Pass
- The Floor routine will be set as below however there will be a choice of 2 routines to choose from to allow those who may have issues with certain moves to still partake,

Scoring and Judging notes - Grades 3 to 8

Grade 3 Grade 4 Grade 5 Star Shape on feet into stretch Star Shape on feet into stretch straight shape into ¼ turn move straight shape into ¼ turn move straddle position then balance on 1 foot. Or Or Or Lying straight flat on back into star shape on back then roll onto Lying straight flat on back into star tummy. shape on back then roll onto tummy show arch shape. sitting position.

Grade 6

Stand with good posture, Star jump x 2, Astride jump x 2, half twist jump, drop to squat, jump feet back to front support

Or

Stand with good posture, star jump, astride jump, star jump, astride jump, half twist jump, drop to squat, jump feet back to front support.

Grade 7

Stand with good posture, Star jump x 2, Astride jump x 2, half twist jump, half twist jump, drop to squat, jump feet back to front support Lower to lye stretched on floor.

Or

Stand with good posture, Star jump, Astride jump, half twist jump, Star jump, Astride jump, half twist jump, drop to squat, jump feet back to front support Lower to lye stretched on floor.

Balance on one foot then the other, sit on floor; show tuck, then pike then straddle position

Lying straight flat on back into star shape on back then roll onto tummy show arch roll to dish then into sitting position.

Grade 8

Stand with good posture, Forward roll to stand, Star Jump, half twist, Star jump, Drop into Squat, Jump feet back to front support, push to side support, to back support, lye into dish then roll to arch.

Or

Stand with good posture, Backward roll to stand, Star Jump, half twist, Star jump, Drop into Squat, Jump feet back to front support, push to side support, to back support, lye into dish then roll to arch.

Grades 3 to 8; no physical assistance but verbal prompting, signing and mirroring permitted







Vault Gradings: The competition is made up of 1 floor routine and 1 Vault,

Grade 3 (Light Support if required)	Grade 4 (Light Support if required)
Straight Jump onto a block stretched walk to end, star jump off with safe landing	3. Squat on Straight Jump offOR4. Straddle on Straight Jump Off
Tariff 10.7	Tariff for either 11.2
Block or firm safety mats height approx. 60cm	Block or firm safety mats height approx. 60cm

Grade 5	Grade 6	Grade 7	Grade 8
3. Straight Jump onto a block stretched walk to end, star jump off with safe landing OR	3. Squat on Immediate Straight Jump off OR 4. Squat on	3. Squat on Immediate ½Twist Jump off OR4. Straddle on	3. Squat Through OR4. Straddle Over
4. Straight Jump onto a block then immediate rebound star jump off with safe landing	Immediate Tuck Jump Off	Immediate ½ Twist Jump Off	
Tariff for either 10.7	Tariff for either 11.2	Tariff for either 11.3	Tariff 11.5
Block or firm safety mats height approx. 60cm	Vault or Table Height100/110 or 120	Vault or Table Height 100/110 or 120	Vault or Table Height 100/110 or 120

All routines for grades 3 and above will have a maximum possible score of 10. They will be marked out of the number of skills, then the appropriate number will be added to enable the routine to show a score out of 10, as follows:

- Grade 3 comprises three moves so will be scored out of 3 and 7 will be added to the form score to bring it up to 10
- Grade 4 comprises four moves so will be scored out of 4 and 6 will be added.
- Grade 5 comprises six moves so will be scored out of 6 and 4 will be added.
- Grade 6 comprises eight moves so will be scored out of 8 and 2 will be added.
- Grade 7 comprises nine moves so will be scored out of 9 and 1 will be added.
- Grades 8 have ten moves in the routines so nothing will be added.







Scoring deductions are made as follows:

- Execution Faults: 0.1 to 0.5
- Final 'landing' faults Grades 6, 7 and 8 only: 0.1 to 0.2 for instability
- A missing move in the compulsory floor (routine) will end the routine at that point.
- Grades 3, 4 and 5 No deductions will be made for extra steps, whether during or after the routine
- Grades 6, 7 and 8 0.1 deductions will be made for each extra step/s during the routine.

Other notes:

- All grades students should attempt to present at beginning and end of routine (where possible)
- Grades 4, 7 and 8 the first move does not necessarily have to start from a standing position
- There will be no tariff (difficulty) scores.
- The routine is deemed to have started once the first skill has been performed, however a maximum of three false starts without penalty will be allowed.
- The routine is deemed to have finished after the last skill.
- Competition organisers may, if they wish, decide to award a bonus mark if the routine is performed without any assistance.
- Where there are a number of competitors in medal winning places with the same score, the senior judge should decide the placing based on his / her scoresheet. When that is not possible, the number of extra steps in the routine should be taken into account.

Regional: Certificates will be awarded for every competitor sent via email to be printed by school.

National / International: Medals will be awarded for 1st, 2nd and 3rd places in each category, subject to sufficient number of entrants. It is suggested that if there are only four entrants in a category for example, then medals should only be awarded for 1st and 2nd places, as there should never be just one competitor left without a medal.

Certificates will be awarded to all competitors.

Entry Forms will be on www.authoritysportsuk.co.uk website to complete, these will be published a minimum of 7 days before entry date opens.





